

Turkish Journal of Zoology

http://journals.tubitak.gov.tr/zoology/

Research Article

Chewing lice (Phthiraptera: Amblycera, Ischnocera) species found on birds in Turkey, with new records and a new host association

Bilal DİK^{1,*}, Esra PER², Kiraz ERCİYAS YAVUZ³, Elif YAMAÇ⁴

¹Department of Parasitology, Veterinary Faculty, Selçuk University, Konya, Turkey
 ²Department of Biology, Faculty of Science, Gazi University, Ankara, Turkey
 ³Ornithology Research Centre, Ondokuz Mayıs University, Samsun, Turkey
 ⁴Department of Biology, Faculty of Science, Anadolu University, Eskişehir, Turkey

Received: 01.12.2014	٠	Accepted/Published Online: 03.03.2015	٠	Printed: 00.00.2015
----------------------	---	---------------------------------------	---	---------------------

Abstract: This study was carried out between 2011 and 2014 to detect chewing louse species found on birds in Turkey. For this purpose, 246 birds were examined for lice. Thirty-three birds (13.4%) were found to be infested by 25 louse species; 17 Ischnoceran species belonging to 15 genera and 8 Amblyceran species belonging to 5 genera were recorded in this study. In this study, usually 1 or 2 louse species were detected on a single bird, and in only 2 cases, 3 louse species were found on the same bird. *Rhynonirmus helvolus* (Burmeister, 1838) and *Saemundssonia* sp. (nymph: N) from the Eurasian Woodcock (*Scolopax rusticola*), *Penenirmus silvicultrix* (Mey, 1982) from the Common Redstart (*Phoenicurus phoenicurus*), *Penenirmus longuliceps* (Blagovestchensky, 1940) from the Cetti's Warbler (*Cettia cetti*), *Brueelia iliaci* (Denny, 1842) from the Redwing (*Turdus iliacus*), *Penenirmus pikulai* (Balát, 1981) from the Barred Warbler (*Sylvia nisoria*), *Cuculoecus latifrons* (Denny, 1842) from the Common Cuckoo (*Cuculus canorus*), and *Brueelia* sp. (N) and *Penenirmus* sp. (N) from the Black-headed Bunting (*Emberiza melanocephala*) were reported for the first time in Turkey. In addition, *Cuclotogaster heterographus* (Nitzsch [In Giebel], 1866) was collected from a turkey (*Meleagris gallopavo*) for the first time anywhere in the world.

Key words: Chewing lice, Amblycera, Ischnocera, Passeriformes, Cuclotogaster heterographus, Cuculoecus, Penenirmus, Brueelia, Rhynonirmus, host

1. Introduction

Around 10,500 bird species have been identified in the world (Gill and Donsker, 2015), while the number of bird species in Turkey is around 460 (Kirwan et al., 2008). Mites and chewing lice have an important role as bird ectoparasites, and they are frequently found on birds. Chewing lice are permanent parasites which complete their life cycle on the body of the host and feed on feathers, skin or skin debris, and blood (Johnson and Clayton, 2003).

So far, more than 5500 chewing louse species have been described, and around 4000 of them are reported as accepted (Price et al., 2003). Approximately 100 louse species from about 150 bird species have been recorded in Turkey in recent studies (Aksın, 2003; Dik, 2006, 2010; Dik and Uslu, 2006a, 2006b, 2008, 2009; Dik and Aydenizöz Özkayhan, 2007; Aksin, 2010a, 2010b; Dik et al., 2010, 2011a, 2011b, 2013a, 2013b, 2013c; İnci et al., 2010a, 2010b; Açıcı et al., 2011; Girişgin et al., 2013). Most previous studies on louse species in Turkey have been focused only on chickens and pigeons (Dik et al., 1999; Gıcık, 1999; Köroğlu et al., 1999; Köroğlu and Şimşek, 2001; Okursoy and Yılmaz, 2002; Şenlik et al., 2005), while more recent studies have been carried out on wild birds (Aksın, 2003; Dik, 2006, 2010; Dik and Uslu, 2006b, 2008, 2009; Dik and Aydenizöz Özkayhan, 2007; Aksin, 2010a, 2010b; Dik et al., 2010, 2011a, 2011b, 2013a, 2013b, 2013c; İnci et al., 2010b; Açıcı et al., 2011; Aksin and Oncel, 2011; Girişgin et al., 2013). However, many birds in the Turkish fauna had not been examined for chewing lice yet.

This study was performed to detect chewing louse species occurring on birds in Turkey and to evaluate their host associations.

2. Materials and methods

This study was carried out in the years 2011–2014. A total of 246 birds belonging to 36 species in 28 genera, 23 families, and 13 orders were examined for the presence of chewing lice. Two hundred and eleven of the studied birds belonged to the Passeriformes, followed by 7 samples from Accipitriformes, and 5 samples from Columbiformes.

^{*} Correspondence: bdik2005@yahoo.com

Birds from other orders were also examined, which are given in the Table. Chewing lice were collected from 33 of 246 bird specimens examined; 43 birds were found injured or dead on the road, and 203 live birds were sampled at Cernek Ringing Station in the city of Samsun on the Black Sea coast, where bird migration studies are performed and birds are captured with mist-nets for ringing. Three of the sampled bird species (Meleagris gallopavo, Psittacula erithacus, Melopsittacus undulatus) are captive birds and are not found in the Turkish avifauna. The location names of all sampled bird species are given in the Table. The birds were identified visually according to the experience of the ornithologist authors; in some cases, Collins Bird Guide (Svensson, 2009) and Identification Guide to European Passerines (Svensson, 1992) were used for identification. Each bird was kept separately in a cotton bird-holding bag. The feathers of each bird were carefully examined macroscopically and the lice were removed with forceps. The examined birds at the ringing station were released in the same area of capture after treatment. Along with the visual examination, tetramethrin (Avispray, Biyoteknik) was applied to injured and dead birds in the clinic; each treated bird was placed in a white basin, where they were kept for at least 15 min. The lice were made transparent in 10% KOH for 24 h; they were washed in distilled water and passed in 70% ethanol followed by 99% alcohol. The specimens were mounted in Canada balsam as permanent slides by using a stereo-zoom microscope (Olympus SZ60). The slides were dried in an incubator at 50-60 °C for a few weeks. The lice were identified using a light microscope in accordance with the descriptions and illustrations in the papers by Blagoveshtchensky (1940), Balát (1981), Mey (1982), and Mey and Barker (2014). Some of the lice could not be identified at species level because they were in the nymphal stage; these have been shown with (N) throughout the text.

3. Results

Two hundred and forty-six birds were examined and 25 louse species belonging to 20 genera were identified (Table 1). Thirty-three birds (13.4%) were found to be infested by 25 louse species: 17 Ischnoceran species belonging to 15 genera, and 8 Amblyceran species belonging to 5 genera. These numbers do not include the samples that were not determined at species level: *Saemundssonia* sp. (N) from the Eurasian Woodcock (*Scolopax rusticola*), and *Brueelia* sp. (N) and *Penenirmus* sp. (N) from the Blackheaded Bunting (*Emberiza melanocephala*). In addition, *Menacanthus* sp. specimens were collected from the Barn Swallow (*Hirundo rustica*) and European Robin (*Erithacus rubecula*),

The Sardinian Warbler (*Sylvia melanocephala*) and Eurasian Blackcap (*Sylvia atricapilla*) are also not included in the given numbers. In this study, 2 turkeys (*Meleagris gallopavo*) were examined in the city of Bartın for the presence of chewing lice; after microscopic evaluation, the chewing lice were identified as *Cuculotogaster heterogarphus*.

Infestation rates for the orders are shown in Figure 1. Infestation rate was highest in the orders Accipitriformes and Charadriiformes (100%), followed by Cuculiformes (66.6%), Galliformes (60%), Coraciiformes (40%), Columbiformes (20%), and Passeriformes (7.5%). No lice were detected on birds belonging to the orders Pelecaniformes, Psittaciformes, Phoenicopteriformes, Gruiformes, or Otidiformes (Table 1). Mean intensity per bird species was highest in the Eurasian Eagle-Owl (*Bubo bubo*) (23), Rock Dove (*Columba livia*) (19), Long-legged Buzzard (*Buteo rufinus*) (16), and Common Buzzard (*Buteo buteo*) (13), and was quite low (approximately 2) in the other bird species.

The high number of examined passerines is due to the samples gathered from the Cernek Ringing Station. The 211 examined passerines belonged to 19 different bird species. Sixteen (7.6%) of these samples were infested, but only 8 lice species could be identified to species level. Not counting lice in their nymphal stages, we collected 8 louse species from 19 bird species belonging to the Passeriformes, 5 louse species from 2 bird species belonging to the Accipitriformes, 4 louse species from 2 bird species belonging to the Galliformes, 2 louse species from 1 bird species belonging to the Charadriiformes, 2 louse species from 3 bird species belonging to the Strigiformes, 2 louse species from 1 bird species belonging to the Cuculiformes, 1 louse species from 1 bird species belonging to the Coraciiformes, and 1 louse species from 1 bird species belonging to the Columbiformes.

Generally, only 1 or 2 louse species were detected on the same infested bird. As an exception, in 2 cases, 3 louse species were found on the same host species.

4. Discussion

So far, more than 5500 chewing louse species have been described, and around 4000 of them are reported as accepted (Price et al., 2003). In recent years, there has been an increase in studies of the louse fauna on birds in Turkey. Consequently, the number of detected louse species is increasing (Dik and Uslu, 2009; Dik et al., 2009, 2010, 2011a, 2011b, 2013a, 2013b, 2013c; Dik, 2010; İnci et al., 2010b; Açıcı et al., 2011; Girişgin et al., 2013). However, only one-quarter of the bird species recorded in Turkey have been examined for lice. As lice have not been found on all bird species examined, and many lice that have been

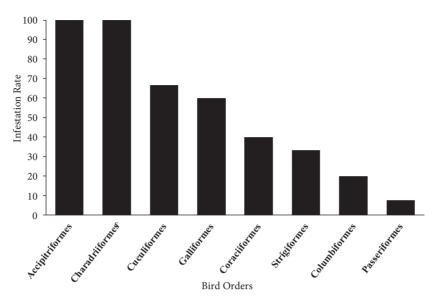
Orders	Families	Species	Sampling site	Number of examined birds	Number of infested birds	Infestation rate (%)	Louse species
Pelecaniformes	Pelecanidae	Great White Pelican Pelecanus onocrotalus	Konya	1	0	0	
Phoenicopteriformes	Phoenicopteridae	Greater Flamingo Phoenicopterus roseus	Konya	1	0	0	
		Common Buzzard Buteo buteo	Konya	_	_	100	Craspedorrhynchus platystomus 1 \overline 2 N Degeeriella fulva 5 \overline 2 \overline Kurodaia fulvofasciata 2 \overline 1 \overline{3}
Accipitriformes	Accipitridae	Long-legged Buzzard Buteo rufinus	Konya	Q	Q	100	Colpocephalum nanum 1δ Craspedorrhynchus plarystomus $13 \downarrow 10 \delta$ 10N Degeeriella fulva 22 $\uparrow 20 \delta$ 6 N Laemobothrion maximum $3 \uparrow 2 \delta$ 7 N
		Turkey Meleagris gallopavo	Ankara, Bartın, Kastamonu	4	2	50	Chelopistes meleagridis 2 \oplus 1 N Cuclotogaster heterographus ** 8 \oplus 9 $\%$ 4 N
Galliformes	Phasianidae	Chukar Partridge Alectoris chukar	Eskişehir	1	1	100	Goniodes dispar 1 & Goniocotes pusillus 2 ♀ Cuclotogaster sp. 1 N
Gruiformes	Rallidae	Common Moorhen *** Gallinula chloropus	Konya	1	0	0	
Otidiformes	Otididae	Macqueen's Bustard*** Chlamydotis macqueenii	Konya	1	0	0	
Charadriiformes	Scolopacidae	Eurasian Woodcock*** Scolopax rusticola	Eskişehir	1	1	100	Rhynonirmus helvolus* $1 \neq 1$ N Saemundssonia sp.* 1 N
Columbiformes	Columbidae	Rock Dove Columba livia	Konya	5	1	20	Columbicola columbae 10 $\stackrel{<}{_{\sim}}$ 6 $\stackrel{<}{_{\sim}}$ 3 N
		African Grey Parrot Psittacus erithacus	Konya	1	0	0	
r sutacitol mes	rsiuaciuac	Budgerigar Melopsittacus undulatus	Konya	1	0	0	
Cuculiformes	Cuculidae	Common Cuckoo Cuculus canorus	Samsun	3	2	66.6	Cuculicola latirostris $1 \uparrow 1 \circ 1 \circ$ Cuculoecus latifrons $^* 2 \uparrow$
		Eurasian Eagle-Owl Bubo bubo	Konya	1	1	100	Strigiphilus strigis $11 \ \ \varphi 4 \ \ 0 \ 2 \ N$ Kurodaia longipes $3 \ \ \varphi 2 \ \ 0 \ 1 \ N$
Strigiformes	Strigidae	Tawny Owl *** Strix aluco	Konya	1	0	0	
		Long-eared Owl Asio otus	Konya	1	0	0	
Coraciiformes	Meropidae	European Bee-eater Merops apiaster	Samsun	5	5	40	Meropoecus meropis 5 $\stackrel{\circ}{_{\sim}}$

Table. Detected chewing louse species associated with birds in Turkey between the years 2011 and 2014.

Table. (Continued).							
	Hirundinidae	Barn Swallow Hirundo rustica	Samsun	7	5	28.6	<i>Myrsidea rustica</i> $2 \ \ 1 \ \ \delta \ 1 \ N$ <i>Menacanthus</i> sp. $1 \ \ N$
		European Robin Erithacus rubecula	Samsun	20	1	S	Menacanthus sp. 1 N
	Muscicapidae	Common Redstart Phoenicurus phoenicurus	Samsun	ε	1	33.3	Penenirmus silvicultrix $*$ 2 \bigcirc
		Common Blackbird Turdus merula	Niğde, Samsun	9	0	0	
	Turdidae	Song Thrush Turdus philomelos	Konya, Niğde, Samsun	S.	1	20	Brueelia turdinulae $~3 \ 2 \ 3$ $\%$ Menacanthus eurysternus $1 \ 2 \ 1$ N
		Redwing *** Turdus iliacus	Niğde	1	1	100	Brueelia iliaci $*$ 4 $$ $$ $$ 1 $$ $$ $$
	Cettiidae	Cetti's Warbler Cettia cetti	Samsun	22	1	4.5	Penenirmus longuliceps $*1\ { m egin{smallmatrix} \ \ \ \ \ \ \ \ \ \ \ \ \ \ \ \ \ \ \$
		Sardinian Warbler Sylvia melanocephala	Samsun	ß	1	20	Menacanthus sp. 1 N
		Barred Warbler Sylvia nisoria	Samsun	ŝ	1	33.3	Penenirmus pikulai $*~1\ { m p}$ Myrsidea sp. $1\ { m p}~1$ N
Passeriformes	Sylviidae	Garden Warbler Sylvia borin	Samsun	40	7	S	Menacanthus curuccae $2 \updownarrow 6$ N Myrsidea sp. 2 N
		Eurasian Blackcap Sylvia atricapilla	Samsun	45	1	2.2	Menacanthus sp. 1 N
		Common Whitethroat Sylvia communis	Samsun	22	1	4.5	Myrsidea sp. 1 N
	Dhrillosconidae	Common Chiffchaff Phylloscopus collybita	Samsun	10	1	10	Menacanthus agilis 2 ${\mathbb Q}$
	r II y II OSCOPIUAC	Willow Warbler Phylloscopus trochilus	Samsun	8	0	0	
	Locustellidae	River Warbler Locustella fluviatilis	Samsun	1	0	0	
	Laniidae	Red-backed Shrike Lanius collurio	Bolu, Samsun	ю	0	0	
	Corvidae	Hooded Crow Corvus cornix	Konya	1	0	0	
	Passeridae	House Sparrow Passer domesticus	Adıyaman, Eskişehir, Konya, Sanlurfa	8	-	12.5	Menacanthus eurysternus $2 \stackrel{\circ}{_{\sim}} 2$ N
	Emberizidae	Black-headed Bunting Emberiza melanocephala	Samsun	1	1	100	Brueelia sp. 4 N * Penenirmus sp. 1 N *
Total				246	33	13.4	

* First record from Turkey; ** First record from this host in the world; *** First time this host has been examined for lice in Turkey.

DİK et al. / Turk J Zool



DİK et al. / Turk J Zool

Figure 1. Infestation rates in bird orders.

recorded from the same host species outside Turkey have not been recorded, the Turkish lice fauna is still not fully studied. The first studies focused on chickens and pigeons (Dik et al., 1999; Gıcık, 1999; Köroğlu et al., 1999; Köroğlu and Şimşek, 2001; Okursoy and Yılmaz, 2002; Şenlik et al., 2005). More recently, studies focusing on bird species other than pigeons and chickens have been performed, but these studies have included only a few bird species (Aksın, 2003, 2010a, 2010b; Dik, 2006; Dik and Uslu, 2006a, 2008; Dik and Aydenizöz Özkayhan, 2007; Aksin and Oncel, 2011). In recent studies, the number of studied bird species has increased, and, in parallel, the determined louse species have increased also (Dik and Uslu, 2009; Dik et al., 2009, 2010, 2011a, 2011b, 2013a, 2013b, 2013c; Dik, 2010; İnci et al., 2010b; Açıcı et al., 2011; Girişgin et al., 2013). Some of these studies were performed on dead birds found serendipitously or injured birds brought to veterinary clinics, especially birds belonging to the orders Accipitriformes, Anseriformes, Charadriiformes, and Passeriformes. For this reason, birds belonging to other orders were poorly studied.

It has been stated that large-bodied bird species may harbor more lice than small passerines (Rózsa, 1997; Johnson and Clayton, 2003). Dik et al. (2013a) examined 204 passerines belonging to 29 species in 12 families captured in 7 different localities in Turkey and Lesbos Island (Greece); 5 of them (2.45%) were infested with chewing lice, and 4 chewing louse species were identified. According to a study in Ukraine, the infestation rate in Passeriformes was 58.2%. Sturnidae, Corvidae, Ploceidae, Hirundinidae, and Laniidae families had the highest infestation rates (Fedorenko, 1974). In the present study, 211 passerines were examined for lice, and the infestation rate was 7.5%, which is lower than the rate found by Fedorenko (1974) and higher than that found by Dik et al. (2013a). Fedorenko (1974) stated that the infestation rate in Passeriformes was lower than that in the Charadriiformes, Anseriformes, Galliformes orders, and the Rallidae family, which is consistent with the present study. No lice were found on some sampled bird families within the Passeriformes; the prevalence of lice was higher on the Barn Swallow (*Hirundo rustica*) than on other bird species in this order. These results are very similar to previous findings (Dik et al., 2010, 2011a, 2013a).

In one study (Dik et al, 2011a), 51 birds belonging to 22 species and 16 genera in 10 families in the order Passeriformes were examined for lice, and 11 of them (21.57%) were found to be infested with at least 1 chewing louse species. In that study (Dik et al., 2011a), the infestation rates had been found to be 100% in Emberiza schoeniclus, Lanius collurio, and Hirundo rustica; 66.7% in Motacilla flava; 50% in Phylloscopus collybita; and 11.1% in Anthus spinoletta. No chewing lice were found in samples from the bird families Sylviidae and Muscicapidae in that study. In a study by Dik et al. (2013a) on chewing lice on passerines, 204 birds belonging to 12 families were evaluated; only 5 birds were infested and only the Sittidae and Turdidae families had infested species. In the present study, 211 birds belonging to 11 families were evaluated; apart from the species in Locustellidae, Laniidae, and Corvidae, the other families had at least 1 species with 1 chewing lice infestation where the infestation rate ranged between 2.2% to 100% (Figure 2). The infestation rate among passerines was highest in Emberizidae, Hirundinidae, and Turdidae.

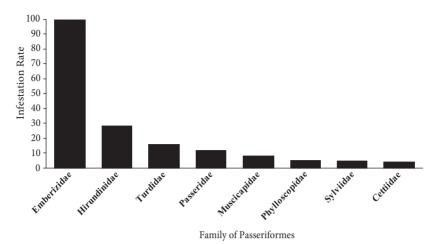


Figure 2. Infestation rates in families of Passeriformes.

As stated before, the bird sample size is not homogeneous in all orders and families, and it is thus hard to form a reasonable discussion of it; however, the infestation in all 3 Lanidae members is similar to the findings of Fedorenko (1974). In examined Sylviidae and Muscicapidae samples, chewing lice were identified; some of them have been described for the first time in Turkey.

In macroscopic examination, the nymphs are difficult to detect; in particular, the chewing lice belonging to Amblycera are very quick and are hard to detect by visual examination only (Johnson and Clayton, 2003). Thus, some chewing lice may not be seen. For this reason, the size of the bird and the feather density play an important role in macroscopic examination and thus harmless synthetic pyrethroid insecticides can be applied to collect chewing lice (Clayton and Walther, 1997). Insecticide was used to collect chewing lice from birds examined at Kuyucuk Ringing Station (Dik et al., 2010, 2011a), and infestation rate was high. However, in another study by Dik et al. (2013a), insecticide was not used, and only macroscopic examination was performed and visually detected chewing lice were collected; as a result, the infestation rate was quite low. In the present study, passerines sampled at Cernek Ringing Station were only examined macroscopically; hence, the infestation rate was low compared to those of other studies and the detected chewing lice species were few.

In previous studies, the infestation rate was high in Accipitriformes (Dik, 2006; Dik and Aydenizöz Özkayhan, 2007; İnci et al., 2010b) and Charadriiformes (Dik et al., 2010), which was also reported by Fedorenko (1974). In the present study, the infestation rate in both orders was 100%, although only 1 bird species (Eurasian Woodcock) was evaluated from Charadriiformes. These results support the results from other studies (Rózsa, 1997; Johnson and Clayton, 2003; Dik, 2006; Dik and Aydenizöz Özkayhan, 2007; Dik et al., 2010; İnci et al., 2010b). On the other hand, in the Pelecaniformes, Phoenicopteriformes, Gruiformes, Otidiformes, Psittaciformes, and Strigiformes orders there was no infestation. Considering that these are large birds without infestation, we can say that the sample size was too low to make any significant evaluation.

Mean intensity per bird species was highest in large birds like the Eurasian Eagle-Owl, Rock Dove, Longlegged Buzzard, and Common Buzzard, and lower in small birds, which is consistent with the findings of other studies (Rózsa, 1997; Johnson and Clayton, 2003; Dik, 2006; Dik and Aydenizöz Özkayhan, 2007; Dik et al., 2010; İnci et al., 2010b).

Generally, only 1–3 louse species were detected on the same infested bird. However, in some cases, there have been more than 10 chewing louse species recorded on a single bird (Price et al., 2003). Ward (1957) reported that he recorded 10 chewing louse species on a single bird from the Tinamia subfamily; on the *Crypturellus soui* bird species from the same subfamily, more than 20 chewing louse species have been reported (Johnson and Clayton, 2003; Price et al., 2003). In the present study, a maximum of 3 chewing louse species were detected on a single bird.

Chewing lice spend their entire lives on their host. After the host's death, the chewing lice directly abandon the host within several hours. Ischnoceran chewing lice continue to feed on the skin, while amblyceran chewing lice abandon the host within a relatively short time (Johnson and Clayton, 2003). In the present study, there were no chewing lice detected on examined dead birds, but quite rarely there were found a very few chewing lice on fresh carcasses from ischnoceran species. In our study, while there were no chewing lice collected from 3 living Song Thrushes *Turdus philomelos*, 6 *Brueelia turdinulae* and 2 *Menacanthus eurysternus* were collected from 1 dead

Song Thrush. Birds like the Black-headed Bunting, Rock Dove, and Redwing, which were examined short after their death, were infested by ischnoceran species. These results are consistent with Johnson and Clayton (1997).

Cuclotogaster heterogarphus was previously reported on the Chukar (*Alectoris chukar*), chicken (*Gallus gallus*), and Common Pheasant (*Phasianus colchicus*) (Price et al., 2003). In Turkey, it has been reported from the chicken (Merdivenci, 1965; Dik et al., 1999, Köroğlu et al., 1999, Okursoy and Yılmaz, 2002) and Common Pheasant (Dik and Uslu, 2006a). However, *C. heterographus* has not been reported from a Turkey so far throughout the world. In the present study, *C. heterographus* (Figures 3–5) collected from young turkeys were wider and larger than those on the Common Pheasant (Dik and Uslu, 2006a), but the male genitalia were the same in both.

In conclusion, 25 lice species were recorded on birds in this study. *R. helvolus* and *Saemundssonia* sp. (N) from




Figure 3. Cuclotogaster heterographus, female, original.



Figure 4. Cuclotogaster heterographus, male, original.



Figure 5. Cuclotogaster heterographus, male genitalia, original.

the Eurasian Woodcock, P. silvicultrix from the Common Redstart (Phoenicurus phoenicurus), P. longuliceps from the Cetti's Warbler (Cettia cetti), B. iliaci from the Redwing, P. pikulai from the Barred Warbler (Sylvia nisoria), Brueelia sp. (N) and Penenirmus sp. (N) from the Black-headed Bunting, and C. latifrons from the Common Cuckoo (Cuculus canorus) are reported for the first time in Turkey. The Common Moorhen (Gallinula chloropus), Macqueen's Bustard (Chlamydotis macquenii), Eurasian Woodcock, Redwing (Turdus iliacus), and Tawny Owl (Strix aluco) were examined for lice for the first time in Turkey in this study. The Eurasian Woodcock had 2 louse species and Redwing had 1 louse species, while the others had no louse infestation. These lice are therefore new records for Turkey. Thus, C. heterogarphus was determined for the first time anywhere in the world on turkeys.

In spite of our findings, further investigation is needed not only to complete the list of the phthirapteran fauna in Turkey, but also to provide information about phylogenetic relationships among species and host– parasite associations.

Acknowledgements

The authors thank Dr. Ricardo L. Palma (Museum of New Zealand Te Papa Tongarewa) for help in the identification of *Cuclotogaster heterographus* and valuable comments, and Prof. Dr. Kosta Mumcuoğlu (The Hebrew University–Haddassah Medical School, Jerusalem, Israel) for his valuable recommendations on the paper. The authors also thank the referees for their valuable criticism and advice on the manuscript.

References

- Açıcı M, Adam C, Gürler AT, Erciyas K, Bölükbaş CS, Umur Ş (2011). Chewing lice (Phthiraptera; Amblycera, Ischnocera) from some wild birds in the Kızılırmak Delta (Turkey). Trav Mus Hist Nat "Grigore Antipa" 54: 395–407.
- Aksın N (2003). The presence of Mallophaga species on wild partridge in the Elazığ District. Turk J Vet Anim Sci 27: 559– 565 (article in Turkish with an abstract in English).
- Aksin N (2010a). Chewing lice and feather mites on wild partridges. Indian Vet J 87: 940–941.
- Aksin N (2010b). The presence of chewing-lice (Insecta: Phthiraptera) on wild quails. J Anim Vet Adv 9: 1377–1379.
- Aksin N, Oncel T (2011). The presence of chewing lice (Insecta: Phthiraptera) species on wild grey partridge (*Perdix perdix canescens*). J Anim Vet Adv 10: 1660–1662.
- Balát F (1981). New species of biting lice (Mallophaga) of the genera *Penenirmus* and *Rostrinirmus*. Folia Parasit 28: 161–168.
- Blagoveshtchensky DI (1940). Mallophaga from birds of the Talysh lowlands. Parazitol Sb 8: 25–90 (in Russian).
- Clayton DH, Walther BA (1997). Collection and quantification of arthropod parasites of birds. In: Clayton DH, Moore J, editors. Host–Parasite Evolution: General Principles and Avian Models. Oxford, UK: Oxford University Press, pp. 419–440.
- Dik B (2006). Mallophaga species on long-legged buzzards (*Buteo rufinus*): new records from Turkey. Türkiye Parazitol Derg 30: 226–230.
- Dik B (2010). Türkiye'deki evcil ve yabani kanatlılarda bulunan çiğneyici bit (Phthiraptera) türleri. Türkiye Parazitol Derg 34: 55–60 (in Turkish).
- Dik B, Albayrak T, Adanır R, Uslu U (2013a). Bazı ötücü kuşlarda (Aves: Passeriformes) bulunan bit (Phthiraptera; Ischnocera, Amblycera) türleri. Kafkas Univ Vet Fak Derg 19: 755–760 (in Turkish).
- Dik B, Aydenizöz Özkayhan M (2007). Mallophaga species on longlegged buzzards (*Buteo rufinus*) in Turkey. Türkiye Parazitol Derg 31: 298–301.
- Dik B, Işık N, Derinbay Ekici Ö (2013b). Chewing lice (Phthiraptera) of magpie (*Pica pica* L.) in Turkey. Kafkas Univ Vet Fak Derg 19: 445–447.
- Dik B, Kirpik MA, Şekercioğlu CH, Şaşmaz Y (2011a). Chewing lice (Phthiraptera) found on songbirds (Passeriformes) in Turkey. Türkiye Parazitol Derg 35: 34–39.
- Dik B, Şekercioglu ÇH, Kirpik MA, İnak S, Uslu U (2010). Chewing lice (Phthiraptera) species found on Turkish shorebirds (Charadriiformes). Kafkas Univ Vet Fak Derg 16: 867–874.
- Dik B, Şekercioğlu CH, Kirpik MA (2011b). Chewing lice (Phthiraptera) species found on birds along the Aras River, Iğdır, Eastern Turkey. Kafkas Univ Vet Fak Derg 17: 567–573.
- Dik B, Uslu U (2006a). Konya'da halkalı sülünlerde (*Phasianus colchicus*) Cuclotogaster heterographus (Mallophaga: Lipeuridae) enfestasyonu. Türkiye Parazitol Derg 30: 125–127 (in Turkish).

- Dik B, Uslu U (2006b). Beyaz leyleklerde (*Ciconia ciconia* Linnaeus, 1758) görülen Mallophaga (Insecta) türleri. Türkiye Parazitol Derg 30: 220–225 (in Turkish).
- Dik B, Uslu U (2008). Türkiye'de, beyaz pelikanlarda (*Pelecanus onocrotalus*, Linneaus) görülen Mallophaga türleri. Türkiye Parazitol Derg 32: 71–76 (in Turkish).
- Dik B, Uslu U (2009). Konya Hayvanat Bahçesi'ndeki kanatlı hayvanlarda görülen çiğneyici bit (Phthiraptera: Amblycera, Ischnocera) türleri. Türkiye Parazitol Derg 33: 43–49 (in Turkish).
- Dik B, Uslu U, Derinbay Ekici Ö, Işık N (2009). Türkiye'de, sığırcıklarda (*Sturnus vulgaris*, L.) görülen bit (Phthiraptera; Ischnocera Amblycera) türleri. Türkiye Parazitol Derg 33: 316–320 (in Turkish).
- Dik B, Yamaç E, Uslu U (2013c). Studies on chewing lice (Phthiraptera: Amblycera, Ischnocera) species from domestic and wild birds in Turkey. Kafkas Univ Vet Fak Derg 19: 553–560.
- Dik B, Yaman M, Köse M, Gülbahçe S (1999). Konya'da tavuklarda bulunan Mallophaga türleri. Türkiye Parazitol Derg 23: 327– 330 (in Turkish).
- Fedorenko IA (1974). On the problem of some Ukrainian Passeriformes infestation with Mallophaga. Bull Zool 1: 11–17 (in Russian).
- Gıcık Y (1999). Ankara ve çevresinde yaban güvercinlerinde ektoparazitler. Kafkas Üniv Vet Fak Derg 5: 71–74.
- Gill F, Donsker D (2015). IOC World Bird List (v5.1). Available at URL: http://www.worldbirdnames.org.
- Girişgin AO, Dik B, Girişgin O (2013). Chewing lice (Phthiraptera) species of wild birds in northwestern Turkey, with a new host record. Int J Parasitol Parasites Wildl 2: 217–221.
- İnci A, Yıldırım A, Dik B, Düzlü O (2010a). Current knowledge of Turkey's louse fauna. Türkiye Parazitol Derg 34: 212–220.
- İnci A, Dik B, Kibar M, Yıldırım A, Düzlü O (2010b). Chewing lice (Phthiraptera) species on wild birds in the Cappadocia region. Türkiye Parazitol Derg 34: 174–178.
- Johnson KP, Clayton DH (2003). The biology, ecology, and evolution of chewing lice. In: Price RD, Hellenthal RA, Palma RL, Johnson KP, Clayton DH, editors. The Chewing Lice: World Checklist and Biological Overview. Champaign, IL, USA: Illinois Natural History Survey Special Publication, pp. 449–476.
- Kirwan G, Boyla KA, Castell P, Demirci B, Özen M, Welch H, Marlow T (2008). The Birds of Turkey. London, UK: Christopher Helm.
- Köroğlu E, Şaki CE, Aktaş M, Dumanlı N, Angın M (1999). Elazığ ve yöresinde tavuklarda bulunan bit (Mallophaga) türleri ve bunların yayılışı. F Ü Sağ Bil Derg 13: 57–60 (in Turkish).
- Köroğlu E, Şimşek S (2001). Elazığ yöresi güvercinlerinde (*Columba livia*) bulunan ektoparazitler ve yayılış oranları. F Ü Sağ Bil Derg 15: 195–198 (in Turkish).

- Merdivenci A (1965). Türkiye'nin entomolojik coğrafyası. In: Unat EK, Yaşarol Ş, Merdivenci A, editors. Türkiye'nin Parazitolojik Coğrafyası. İzmir, Türkiye: Ege Üniversitesi Matbaası, pp. 114– 152 (in Turkish).
- Mey E (1982). Mongolische Mallophagen I. Ergebnisse der mongolischen Gemeinschaftreise von Ornithologen aus der DDR 1979. IX, zugleich Ergebnisse der Mongolisch-Deutschen Biologischen Expedetion seit 1962, Nr. 107. Mitt zool Mus Berlin 58: 155–195 (in German).
- Mey E, Barker SC (2014). Eine neue auf den Feenvögeln (Irenidae) lebende *Brueelia*-Art (Insecta, Phthiraptera, Ischnocera, Philopteridae), nebst Anmerkungen zur Gattung *Brueelia* Kéler, 1936 sensu lato. Rudolstädter naturhistorische Schriften 19: 73–114 (in German).
- Okursoy S, Yılmaz F (2002). Bursa yöresinde tavuklarda görülen bit türleri ve bunların dağılımı. Türkiye Parazitol Derg 26: 71–75 (in Turkish).

- Price RD, Hellenthal RA, Palma RL, Johnson KP, Clayton DH (2003). The Chewing Lice: World Checklist and Biological Overview. Champaign, IL, USA: Illinois Natural History Survey Special Publication.
- Rózsa L (1997). Patterns in the abundance of avian lice (Phthiraptera: Amblycera, Ischnocera). J Avian Biol 28: 249–254.
- Şenlik B, Güleğen E, Akyol V (2005). Bursa yöresindeki evcil güvercinlerin (*Columba livia domestica*) ektoparazitleri. Türkiye Parazitol Derg 29: 100–102 (in Turkish).
- Svensson L (1992). Identification Guide to European Passerines. Stockholm: L. Svensson.
- Svensson L (2009). Collins Bird Guide: The Most Complete Guide to the Birds of Britain and Europe. London, UK: Harper Collins.
- Ward RA (1957). A study of the host distribution and some relationships of Mallophaga parasitic on birds of the order Tinamiformes Part 1. Annls Entomol Soc Am 50: 335–353.